

How Actuaries and Data Scientists could learn from each other

Xavier Conort Chief Data Scientist @DataRobot September 2018

DataRobot









- What are GLMs and why do Actuaries like to use them?
- Why do Data Scientists prefer Machine Learning? and what do they fail to learn from GLMs?
- Machine Learning initiatives, that successfully incorporate GLMs features
- How can Actuaries benefit from Machine Learning
- How to further improve Regularized Generalized Linear Models



What are GLMs and why do Actuaries like to use them?





What Actuaries needs

Actuaries have to deal with

- Risks with severity that follows **skewed distributions**
- Risks that tend to vary **multiplicatively** with rating factors

Pricing constraints:


- pricing that is pro-rata to the policy duration
- commercial discounts
- small changes vs previous pricing

Regulatory constraints:

- transparency
- known relationships between risk and risk factors
 - example: risk expectation should always increase with the sum insured

We will see that GLMs structure is very relevant to Actuaries needs

What are GLMs



In summary, the assumed structure of a GLM can be specified as:

$$\mu_i = E[Y_i] = g^{-1} \left(\sum_j X_{ij} \beta_j + \xi_i\right)$$
$$Var[Y_i] = \frac{\phi V(\mu_i)}{2}$$

where

- Y_i is the vector of responses
- g(x) is the link function: a specified (invertible) function which relates the expected response to the linear combination of observed factors

W;

- Xij is a matrix (the "design matrix") produced from the factors
- β_j is a vector of model parameters, which is to be estimated
- ξ_i is a vector of known effects or "offsets"
- ϕ is a parameter to scale the function V(x)
- V(x) is the variance function
- ω_i is the prior weight that assigns a credibility or weight to each observation

GLMs variance function





In practice, Actuaries use GLMs with a poisson (frequency modeling), gamma (severity modeling) or tweedie (cost modeling) distribution to deal with risk severity that follows **skewed distributions**.

By using a **Gamma distribution**, Actuaries inform the model that the expected variance increases with the **square of the expected value** of each observation. This is important because:

- This first reflects a reality: larger a risk is, larger its dispersion is.
- It second prevents Actuaries from overfitting observations with large values.
 - Indeed more tolerance is given to the deviation of the observed value with its expected value if this expected value is high.

GLMs link function



$$\mu_{i} = E[Y_{i}] = g^{-1}(\sum_{j} X_{ij}\beta_{j} + \xi_{i})$$

Log link function is also very much used in practice by actuaries. This helps:

- ensure that predicted value is non negative
- build a model that takes into account the fact that most insurance risk vary **multiplicatively** with rating factors

$$\mu_{i} = g^{-1}(\beta_{1}x_{i1} + ... + \beta_{p}x_{ip}) = \exp(\beta_{1}x_{i1}) \cdot \exp(\beta_{2}x_{i2}) ... \exp(\beta_{p}x_{ip})$$

Important note: applying a linear model to the log of Y values (instead of a GLM with a log link function) is not recommended as this leads to biased predicted values. Indeed, log(E(Y)) is different to E(log(Y)). If you do this, don't forget to adjust your predictions or you will predict the median of the cost instead of the mean tablet. Confidential. Copyright @ DataBobot. Inc. - All Rights Reserved



Offset

Offset is an awesome feature that allows Actuaries to **incorporate constraints or** strengthen their modelling strategy:

they can ensure that predicted value is proportional to the exposure

$$E[Y_i] = g^{-1}\left(\sum_{i} X_{ij}\beta_j + \xi_i\right) = \exp\left(\sum_{i} X_{ij}\beta_j + \ln(e_i)\right) = \exp\left(\sum_{j} X_{ij}\beta_j\right) e_i$$

where e_i = the exposure for observation 1.

- they can apply arbitrary discount to some part of the population
- they can include a priori effects derived from:
 - other larger, similar products
 - market practice Ο
 - previous pricing
- they can build a model in multiple stages:
 - first stage will focus on primary features that are fully trusted
 - second stage will capture the marginal effects of features that are less trusted and less

commonly available **DataRobot**



Additional GLMs features

Some actuaries use:

- splines to learn non-linearity
 - those need to be manually defined and can computationally expensive
- binning to capture non-linearity
 - bins should not be too small such that they contain enough statistical material
- interactions to learn complex relationships
- mixed models to handle categorical features with high cardinality

Generalized Linear Mixed Models for Ratemaking: A Means of Introducing Credibility into a Generalized Linear Model Setting

Fred Klinker, FCAS, MAAA



Why do Data Scientists prefer Machine Learning? Are they discarding GLM features too fast?



Data Scientists work with too many features for GLMs



Building a **GLMs is very time consuming**. Actuaries need to manually check the statistical significance of each factor (via p-values) and then **remove the undesirable factors from the model**. This is not practical in presence of large number of features or unstructured data such as text.

Data Scientists prefer **automated regularization embedded in Machine** Learning algorithms.

One of the most popular ML algorithms is the Regularized GLMs (a very close cousin to GLM!) where a penalty is added to the GLMs loss function. This forces the model to automatically shrink to 0 coefficients of undesirable factors

Regularized loss function = GLM loss function + $\lambda_2 \|\beta\|^2 + \lambda_1 \|\beta\|_1$

If lambda2 is 0, it is a LASSO penalty. If lambda1 is 0, it is a RIDGE penalty. If none are zeros, it is an elastic-net penalty

Data Scientists want to learn automatically complex signal

Data Scientists love Machine Learning (ML) algorithms that can automatically capture non-linearity and interactions between factors.

• •

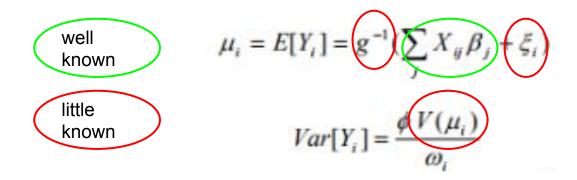
This helps them be very productive and get strong accuracy without much effort while building a complex GLMs requires Actuaries strong familiarity with the data, significant effort and expertise.

It is common to hear that ML helps speed up projects from X months to X weeks. With Automated ML (automated preprocessing, automated hyper-parameters tuning, automated model selection), this can be further reduced to X days or even less.

Popular ML algorithms that are good in catching complexity:

- Gradient Boosting Machine
- Random Forest
- Neural Network
- Support Vector Machine

GLMs features Data Scientists should know better



By discarding too fast GLMs from their toolbox, Data Scientists often fail to learn the benefits that some GLMs features can offer:

- less risk to overfit large values thanks to the use of poisson, gamma, tweedie loss functions
- **multiplicative structure** thanks to the log link function that can help the algorithm find more easily the signal
- ability to incorporate known effects, control bias or do boosting via the use of offset

Example of offset to control bias



The use of offset was critical in my solution to win the GE Flight Quest, a competition where I had to predict flights delays in USA.



I wanted the machine:

- to learn a flight is late because of bad traffic and bad weather
- and not to learn that one airport will never have delays in the future because there have not been any delay in this airport for the past 3 months

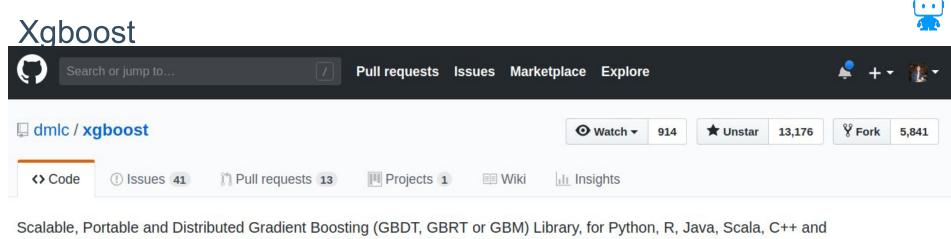
To achieve this, I used a 2 stages modeling (approach I learnt from actuaries!):

- first I fitted one GBM with features that I believed strongly related to delays
- then, I fitted one Regularized GLM with the GBM predictions as offset and other variables such as the name of the airport as features



Machine Learning initiatives, that successfully incorporate GLMs features

DataRobot

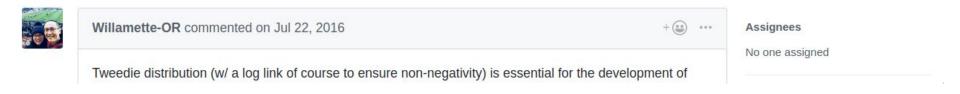


more. Runs on single machine, Hadoop, Spark, Flink and DataFlow https://xgboost.ai/

Request to add support for Tweedie Distribution #1392

() Closed

Willamette-OR opened this issue on Jul 22, 2016 · 7 comments



New issue

Xgboost

New issue

C Sea	ch or jump to		Pull requests Is	ssues Mark	etplace Explore	Э			🙎 + ·	• 77 •
📮 dmlc / 🗴	gboost				⊙ Watch -	914	🛨 Unstar	13,178	¥ Fork	5,843
<> Code	() Issues 41	Pull requests 13	Projects 1	🗐 Wiki	Insights					

[New Feature] Monotonic Constraints in Tree Construction #1514



Closed tqchen opened this issue on Aug 28, 2016 · 46 comments

2	tqchen commented on Aug 28, 2016 ••••		Assignees	
	I got a few requests on supporting monotonic constraints on certain feature wit	No one assigned		
	i.e. when other features are fixed, force the prediction to be monotonic increasi certain specified feature. I am opening this issue to see the general interest on there is enough interest on this,	Labels None yet		
	I would need help from volunteers from the community to test the beta feature tutorial on using this feature. Please reply the issue if you are interested	Projects None yet		



Why Actuaries and Data Scientists should be excited

$$\mu_{i} = E[Y_{i}] = g^{-1}(\sum_{j} X_{ij}\beta_{j} + \xi_{i})$$

Gradient Boosting Machine (implemented by xgboost) is a close cousin to GLMs. The only difference is:

- the design matrix X is not defined by the user but is a set of thousands of rules found in a stagewise manner by the Machine.
- the coefficients beta are learnt slowly by the Machine.
- early stopping is used when accuracy improvements are too low

Actuaries can apply GBM to their risk modeling in a very similar way to what they do with GLMs On the other hand, Data Scientists can add Actuaries tricks to their toolbox (exponential distributions, link function, offset...).

Other Machine Learning initiatives

Offset support Xgboost (GBM), H20 (GBM, ElasticNet, NN), DataRobot (GBM, ElasticNet, SVM), R gbm, R glmnet (ElasticNet)

Poisson support for claim frequencies Xgboost (GBM), LightGBM (GBM), H20 (GBM, ElasticNet, NN), DataRobot (GBM, ElasticNet, NN, SVM), R glmnet (ElasticNet), pyglmnet (ElasticNet)

Gamma support for claims severities Xgboost (GBM), LightGBM (GBM), H20 (GBM, ElasticNet, NN), DataRobot (GBM, ElasticNet, NN, SVM), pygImnet (ElasticNet)

Tweedie support for total claim cost (frequency x severity) Xgboost (GBM), LightGBM (GBM), H20 (GBM, ElasticNet, NN), DataRobot (GBM, ElasticNet, NN, SVM),



How Actuaries can benefit from Machine Learning



Machine Learning (ML) benefits for Actuaries

Thanks to ML, Actuaries can

- Be more productive => More use cases
- Benchmark existing models
- Explore faster new data to enrich existing solutions.
- Improve existing models structure thanks to ML insights

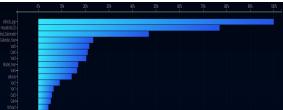
How can you improve existing models thanks to ML?

- learn optimal boundaries (from partial dependence plots) when you do binning to capture non-linearity
- add most impactful interactions found by ML
- improve modelling of categorical variables

Challenge: adding higher complexity to a GLM structure increases the risk of overfitting

DataRobot Confidential. Copyright © DataRobot, Inc. - All Rights Reserved

explore new data value thanks to ML feature impact





Automated Binning

Learn from xgboost Partial Dependence

Find boundaries that best approximate the xgboost Partial Dependence



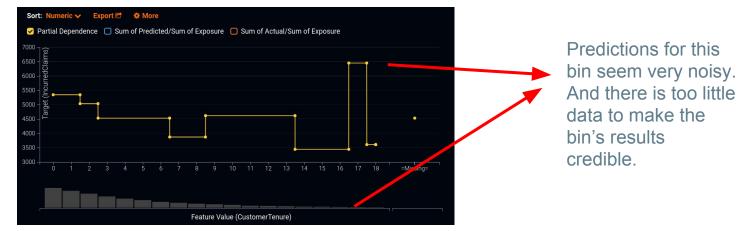
• •



Risk of overfitting a complex structure



Creating (granular) bins from numeric features, adding levels of categorical features and adding interactions increase the risk of overfitting Unfortunately, using traditional (Ridge or Lasso) GLMs won't help as information on the ordinal nature of bins is lost. For small bins with little statistical information, the Ridge or Lasso penalty will fail to assign a value close to the coefficients of adjacent bins.



How to reduce risk of overfitting of a complex structure

Here is the solution I developed for DataRobot's Generalized Additive Model to reduce the risk of overfitting small bins Instead of fitting a GLM with

Target ~ complex model structure, offset=O, link_function=L, distribution=d
I use a surrogate model as the strategy to combat overfitting.
I fit first a GBM with the same target, offset, link_function and distribution.
Then fit a Linear Model with

• GBM_margin_predictions ~ complex model structure

DataRobot

Sort: Numeric 🗸 Export 🖒 🌣 More	Results look much less
✓ Partial Dependence □ Sum of Predicted/Sum of Exposure □ Sum of Actual/Sum of Exposure	noisy.
5100 - 100 -	Indeed, GBM didn't capture the noise in the data thanks to regularisation and the ordinal nature of the
Feature Value (Customer Tenure)	feature that is exploited by GBM
Confidential. Copyright © DataRobot, Inc All Rights Reserved	

Build your own surrogate model



- Fit your favorite ML algorithm:
 - Use one that supports link function, exponential distributions and offset if you need to
- Learn from the algorithm's insights for feature engineering:
 - feature impact to select factors
 - partial dependence plots for each factor to bin numeric features or decide on the formula
- Fit a "main effects" model
 - Apply the link function to the in-sample predictions of your ML algorithm (margin predictions) and use this as a target
 - Fit a linear model with the features you derived from the ML insights
 - Apply the inverse link function to the linear model predictions
- Find interactions:
 - use interactions reported by the ML algorithm if it exists (supported soon in DataRobot)
 - or look for interactions that best explain the residuals between your "main effects" solution and the predictions of your favorite ML algo
- Fit selected interactions on the residuals



How to further improve Regularized Generalized Linear Models



This is an emerging hot topic in insurance



Last year during my visit in Japan, Iwasawa-san, a famous actuary in Japan, convinced me that the potential of Regularized Generalized Linear Models has not been fully exploited yet and **Fused Lasso** could be of great interest to Actuaries. Thanks to him, I discovered that Fused Lasso can allow **data driven risk factor binning, levels grouping and spatial (or interactions) modeling within a GLM framework and combat the risk of overfitting small bins!** In the meantime, my brother in France shared with me very good slides from Belgium actuarial researchers that say exactly the same thing https://rininsurance17.sciencesconf.org/data/Devriendt.pdf

Sparse modeling of risk factors in insurance analytics

Sander Devriendt Joint work with Katrien Antonio, Edward Frees and Roel Verbelen

R in Insurance Conference Paris, June 8, 2017

According to the researchers, magic comes from new penalties

• Ordinal risk factors (e.g. age): Fused Lasso

$$\lambda \sum_{i} w_i |\beta_{i+1} - \beta_i|.$$

• Nominal risk factors (e.g. car brand and model): Generalized Fused Lasso

$$\lambda \sum_{i>k} w_{i,k} |\beta_i - \beta_k|.$$

• Spatial risk factors (e.g. postal code): Graph Guided Fused Lasso

$$\lambda \sum_{(i,k)\in G} w_{i,k} |\beta_i - \beta_k|.$$

Unfortunately, no implementation is available yet except for the R genlasso package that supports only the gaussian distribution DataRobot Confidential. Copyright © DataRobot, Inc. - All Rights Reserved



Takeaways

DataRobot

Takeaways



Data Science took time to embrace Actuaries practices. On the other end, Actuaries have resisted to Machine Learning innovations.

We can now observe interest on both sides and that more Machine Learning algorithms support features that are essential for Actuaries but also useful for Data Scientists.

More innovations are expected in the future.

New approaches such as surrogate models and Fused Lasso are good examples of emerging techniques that could change how both Actuaries and Data Scientists work.



? Questions